

Summary Prospectus Investor and Service Class

NOVEMBER 27, 2024

Access Flex Bear High Yield ProFund

CLASS TICKER CUSIP

Investor AFBIX 74318X-711

Service AFBSX 74318X-679

This Summary Prospectus is designed to provide investors with key fund information in a clear and concise format. Before you invest, you may want to review the Fund's Full Prospectus, which contains more information about the Fund and its risks. The Fund's Full Prospectus, dated November 27, 2024, and Statement of Additional Information, dated November 27, 2024, and as each hereafter may be supplemented or amended, are incorporated by reference into this Summary Prospectus. All of this information may be obtained at no cost either: online at ProFunds.com/ProFundsinfo; by calling 888-PRO-3637 (888-776-3637) (financial professionals should call 888-PRO-5717 (888-776-5717)); or by sending an e-mail request to info@ProFunds.com. The Securities and Exchange Commission has not approved or disapproved these securities or passed upon the adequacy of this Summary Prospectus. Any representation to the contrary is a criminal offense.

Investment Objective

Access Flex Bear High Yield ProFund (the "Fund") seeks to provide investment results that correspond generally to the inverse of the total return of the high yield market consistent with maintaining reasonable liquidity.

Fees and Expenses of the Fund

The table below describes the fees and expenses that you may pay if you buy, hold, and sell shares of the Fund. You may pay other fees, such as brokerage commissions and other fees to financial intermediaries, which are not reflected in the tables and examples below.

Shareholder Fees

(fees paid directly from your investment)

Wire Fee \$10

Annual Fund Operating Expenses

(expenses that you pay each year as a percentage of the value of your investment)

	Investor	Service
	Class	Class
Investment Advisory Fees	0.75%	0.75%
Distribution and Service (12b-1) Fees	0.00%	1.00%
Other Expenses ¹	3.08%	3.08%
Total Annual Fund Operating Expenses Before Fee Waivers and Expense		
Reimbursements	3.83%	4.83%
Fee Waivers/Reimbursements ²	-2.05%	-2.05%
Total Annual Fund Operating Expenses After Fee Waivers and Expense		
Reimbursements	1.78%	2.78%

- 1 The information in the table has been restated to reflect current fees and expenses.
- 2 ProFund Advisors LLC ("ProFund Advisors") has agreed to waive fees and to reimburse expenses to the extent Total Annual Fund Operating Expenses Before Fee Waivers and Expense Reimbursements, as a percentage of average daily net assets, exceed 1.78% for Investor Class shares and 2.78% for Service Class shares through November 30, 2025. This agreement may not be terminated before that date without the approval of the Fund's Board. Amounts waived or reimbursed in a particular contractual period may be recouped by ProFund Advisors within three years subject to certain limitations.

Example: This example is intended to help you compare the cost of investing in the Fund with the cost of investing in other funds

The example assumes that you invest \$10,000 in the Fund for the time periods indicated and then redeem or hold all of your shares at the end of each period. The example also assumes that your investment has a 5% return each year and that the Fund's operating expenses remain the same, except that the fee waiver/expense reimbursement is assumed only to pertain to the first

year. Although your actual costs may be higher or lower, based on these assumptions your approximate costs would be:

	1 Year	3 Years	5 Years	10 Years
Investor Class	\$181	\$981	\$1,800	\$3,932
Service Class	\$281	\$1,270	\$2,263	\$4,759

The Fund pays transaction and financing costs associated with the purchase and sale of securities and derivatives. These costs are not reflected in the table or the example above.

Portfolio Turnover

The Fund pays transaction costs, such as commissions, when it buys and sells securities (or "turns over" its portfolio). A higher portfolio turnover rate may indicate higher transaction costs and may result in higher taxes when the Fund's shares are held in a taxable account. These costs, which are not reflected in the Annual Fund Operating Expenses or in the example above, affect the Fund's performance. During the most recent fiscal year, the Fund's annual portfolio turnover rate was 0% of the average value of its portfolio. This portfolio turnover rate is calculated without regard to cash instruments or derivatives transactions. If such transactions were included, the Fund's portfolio turnover rate would be significantly higher.

Principal Investment Strategies

If the Fund is successful in meeting its objective, its net asset value should generally lose value as the high yield market (i.e., U.S. corporate high yield debt market) is rallying (gaining value). Conversely, its net asset value should generally increase in value as the high yield market is falling (losing value).

The Fund is actively managed and seeks to achieve returns that are not directly correlated to any particular fixed income benchmark. The Fund invests primarily in financial instruments that ProFund Advisors believes, in combination, should provide investment results that correspond generally to the inverse of the high yield market.

The Fund will invest principally in the financial instruments listed below.

- **Derivatives** Financial instruments whose value is derived from the value of an underlying asset or rate, such as stocks, bonds, ETFs, interest rates or indexes. These derivatives principally include:
 - Swap Agreements Contracts entered into primarily with major global financial institutions for a specified period ranging from a day to more than one year. In a standard swap transaction, two parties agree to exchange or "swap" payments based on the change in value of an underlying asset or benchmark. For example, two parties may agree to exchange the return (or differentials in rates of returns) earned or realized on a particular investment or instrument.

- Money Market Instruments The Fund expects that any cash balances maintained in connection with its use of derivatives will typically be held in high quality, short-term money market instruments, for example:
 - o U.S. Treasury Bills U.S. government securities that have initial maturities of one year or less, and are supported by the full faith and credit of the U.S. government.
 - o Repurchase Agreements Contracts in which a seller of securities, usually U.S. government securities or other money market instruments, agrees to buy the securities back at a specified time and price.

The Fund seeks to maintain inverse exposure to the high yield market regardless of market conditions and without taking defensive positions in cash or other instruments in anticipation of periods favorable for the high yield market (which would generally be adverse market conditions for this Fund). There is no assurance that the Fund will achieve its investment objective.

Please see "Investment Objectives, Principal Investment Strategies and Related Risks" in the Fund's Prospectus for additional details.

Principal Risks

You could lose money by investing in the Fund.

- Short Investing Risk You will lose money when the high yield market rises - a result that is the opposite from a traditional fund. Obtaining short exposure may be considered an aggressive investment technique. The costs of obtaining this short exposure will lower your returns.
- High Yield Risk Investment in or exposure to high yield (lower rated) debt instruments (also known as "junk bonds") may involve greater levels of credit, prepayment, liquidity and valuation risk than for higher rated instruments. High yield debt instruments may be more sensitive to economic changes, political changes, or adverse developments specific to a company than other fixed income instruments. These securities are subject to greater risk of loss, greater sensitivity to economic changes, valuation difficulties, and a potential lack of a secondary or public market for securities. High yield debt instruments are considered speculative with respect to the issuer's continuing ability to make principal and interest payments and, therefore, such instruments generally involve greater risk of default or price changes than higher rated debt instruments. Furthermore, the transaction costs associated with the purchase and sale of high yield debt instruments may vary greatly depending upon a number of factors and may adversely affect the Fund's performance.
- Debt Instrument Risk Debt instruments are subject to adverse issuer, political, regulatory, market and economic developments, as well as developments that affect specific economic sectors, industries or segments of the market. Debt markets can be volatile and the value of instruments correlated with these markets may fluctuate dramatically from day to day.

- Interest Rate Risk Interest rate risk is the risk that debt instruments or related financial instruments may fluctuate in value due to changes in interest rates. A wide variety of factors can cause interest rates to fluctuate (e.g., central bank monetary policies, inflation rates, general economic conditions, etc.). Commonly, investments subject to interest rate risk will decrease in value when interest rates rise and increase in value when interest rates decline. A rising interest rate environment may cause the value of debt instruments to decrease and adversely impact the liquidity of debt instruments. Without taking into account other factors, the value of securities with longer maturities typically fluctuates more in response to interest rate changes than securities with shorter maturities. These factors may cause the value of an investment in the Fund to change. Since the Fund seeks investment results that correspond to the inverse of the high yield market, the Fund's performance will generally be more favorable when interest rates rise and less favorable when interest rates decline.
- Money Market Instruments Risk Adverse economic, political or market events affecting issuers of money market instruments, defaults by counterparties or changes in government regulations may have a negative impact on the performance of the Fund.
- Derivatives Risk Investing in derivatives may be considered aggressive and may expose the Fund to greater risks including counterparty risk and correlation risk. The Fund may lose money if its derivatives do not perform as expected and may even lose money if they do perform as expected. To the extent the Fund invests in swaps that use an ETF as the reference asset, the Fund will be subject to the risks of that ETF including the risk that the ETF may not meet its investment objective. In addition, the Fund may be subject to greater correlation risk since the performance of the ETF may not correlate to the performance of the benchmark. Any costs associated with using derivatives will reduce Fund's return.
- Counterparty Risk The Fund may lose money if a counterparty does not meet its contractual obligations. With respect to swap agreements, if the benchmark has a dramatic intraday move that causes a material decline in the Fund's net assets, the terms of a swap agreement between the Fund and its counterparty may permit the counterparty to immediately close out the transaction with the Fund. In that event, the Fund may be unable to enter into another swap agreement or invest in other derivatives to achieve its investment objective.
- Non-Diversification Risk The Fund has the ability to invest a relatively high percentage of its assets in the securities of a small number of issuers or in financial instruments with a single counterparty or a few counterparties. This may increase the Fund's volatility and increase the risk that the Fund's performance will decline based on the performance of a single issuer or the credit of a single counterparty.

- Active Management Risk The Fund is actively managed and its performance reflects the investment decisions that ProFund Advisors makes for the Fund. ProFund Advisors' judgments about the Fund's investments may prove to be incorrect. If the investments selected and strategies employed by the Fund fail to produce the intended results, the Fund could underperform or have negative returns as compared to other funds with a similar investment objective and/or strategies. The Fund's active strategy should not be expected to provide positive returns when the overall high yield market is rallying (gaining value).
- Active Investor Risk —The Fund permits short-term trading
 of its securities. This may have a negative impact on the Fund's
 ability to achieve its investment objective or maintain a
 consistent level of operating expenses. In certain
 circumstances, the Fund's expense ratio may vary from
 current estimates or the historical ratio disclosed in this
 Prospectus. In addition, this will increase portfolio turnover
 and may result in additional costs for the Fund.
- Early Close/Late Close/Trading Halt Risk An exchange or market may close early, close late or issue trading halts on specific securities or financial instruments. In these circumstances, the Fund may be unable to rebalance its portfolio, may be unable to accurately price its investments and/or may incur substantial trading losses.
- Valuation Time Risk The Fund typically values its portfolio at 4:00 p.m. (Eastern Time). In certain cases, the Fund's portfolio investments trade in markets on days and at times when the Fund is not open for business. As a result, the value of the Fund may change, perhaps significantly, on days and at times when shareholders are unable to purchase, redeem, or exchange shares.

Please see "Investment Objectives, Principal Investment Strategies and Related Risks" in the Fund's Prospectus for additional details.

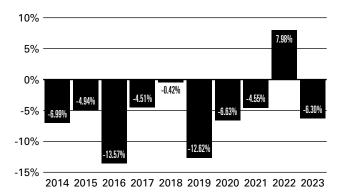
Investment Results

The bar chart below shows how the Fund's investment results for Investor Class shares have varied from year to year, and the table shows how the Fund's average annual total returns for various periods compare with different broad measures of market performance. Performance for Service Class shares would differ to the extent their fees and expenses differ. This information provides some indication of the risks of investing in the Fund. In addition, the Fund's performance information reflects applicable fee waivers and/or expense limitations, if any, in effect during the periods presented. Absent such fee waivers/expense limitations, if any, performance would have been lower. Past results (before and after taxes) are not predictive of future results. Updated information on the Fund's results can be obtained by visiting the Fund's website (www.profunds.com).

The Fund is the successor to the Access Flex Bear High Yield Fund, a series of Access One Trust (the "Predecessor Fund"), a mutual fund with identical investment objectives, policies, and

restrictions, as a result of the reorganization of the Predecessor Fund into the Fund on April 23, 2021 (the "Reorganization Date"). The performance in the bar chart and table for the periods prior to the Reorganization Date is that of the Predecessor Fund.

Annual Returns as of December 31



Best Quarter (ended 3/31/2020): 9.04% Worst Quarter (ended 12/31/2023): -6.82% Year-to-Date (ended 9/30/2024): -4.91%

Average Annual Total Returns

As of December 31, 2023

		Five Years	Ten Years	Inception Date
Investor Class Shares	icai	Tours	Tours	4/27/2005
– Before Taxes	-6.30%	-4.65%	-5.42%	
- After Taxes on Distributions	-6.30%	-4.65%	-5.42%	
 After Taxes on Distributions 				
and Sale of Shares	-3.73%	-3.46%	-3.86%	
Service Class Shares	-7.18%	-5.60%	-6.30%	4/27/2005
Markit iBoxx \$ Liquid High Yield				
Index ¹	12.93%	4.79%	4.00%	
Bloomberg U.S. Aggregate Bond Index ¹	5.53%	1.10%	1.81%	

1 Reflects no deduction for fees, expenses or taxes.

Average annual total returns are shown on a before- and after-tax basis for Investor Class shares only. After-tax returns for Service Class shares will vary. After-tax returns are calculated using the historical highest individual federal marginal income tax rates and do not reflect the impact of state and local taxes. Actual after-tax returns depend on an investor's tax situation and may differ from those shown. After-tax returns shown are not relevant to investors who hold the Fund's shares through tax-deferred arrangements, such as a retirement account. After-tax returns may exceed the return before taxes due to a tax benefit from realizing a capital loss on a sale of shares.

Annual returns are required to be shown and should not be interpreted as suggesting that the Fund should or should not be held for longer periods of time.

The Fund is advised by ProFund Advisors. Michael Neches, Senior Portfolio Manager, and Tarak Davé, Portfolio Manager, have jointly and primarily managed the Fund since October, 2024.

Purchase and Sale of Fund Shares

The **minimum initial investment** amounts for all classes, which may be waived at the discretion of the Fund, are:

- \$5,000 for accounts that list a financial professional.
- \$15,000 for self-directed accounts.

You may purchase, redeem or exchange Fund shares on any day which the New York Stock Exchange is open for business. Depending on where your account is held, you may redeem your shares by contacting your financial professional or the Fund by mail, telephone, wire transfer or on-line (www.profunds.com).


Tax Information


The Fund's distributions generally are taxable, and will be taxed as ordinary income, qualified dividend income or capital gains,

unless you are investing through a tax-advantaged arrangement, such as a 401(k) plan or an individual retirement account. You may be taxed later upon withdrawal of monies from such tax-advantaged arrangements. The Fund intends to distribute income, if any, and capital gains, if any, at least annually.

Payments to Broker-Dealers and Other Financial Intermediaries

If you purchase Fund shares through a financial intermediary, such as a broker-dealer or investment adviser, the Fund and its distributor may pay the intermediary for the sale of Fund shares and related services. These payments may create a conflict of interest by influencing the broker-dealer or other financial intermediary to recommend the Fund over another investment. Ask your financial intermediary or visit your financial intermediary's website for more information.







P.O. Box 182800 Columbus, OH 43218-2800

Receive investor materials electronically:

Shareholders may sign up for electronic delivery of investor materials. By doing so, you will receive the information faster and help us reduce the impact on the environment of providing these materials. To enroll in electronic delivery,

- 1. Go to www.icsdelivery.com
- 2. Select the first letter of your brokerage firm's name.
- 3. From the list that follows, select your brokerage firm. If your brokerage firm is not listed, electronic delivery may not be available. Please contact your brokerage firm.
- 4. Complete the information requested, including the e-mail address where you would like to receive notifications for electronic documents.

Your information will be kept confidential and will not be used for any purpose other than electronic delivery. If you change your mind, you can cancel electronic delivery at any time and revert to physical delivery of your materials. Just go to www.icsdelivery.com, perform the first three steps above, and follow the instructions for cancelling electronic delivery. If you have any questions, please contact your brokerage firm.

ProFunds®

Post Office Mailing Address for Investments P.O. Box 182800 Columbus, OH 43218-2800

Phone Numbers

For Financial Professionals: **(888) PRO-5717** (888) 776-5717 For All Others: **(888) PRO-FNDS** (888) 776-3637 Or: (614) 470-8122

Fax Number: (800) 782-4797

Website Address: ProFunds.com